

PRO-SUPER SKID SERIES

DIESEL, V-BELT DRIVE

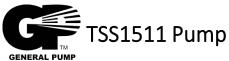




*Picture shown may not represent exact model. Consult factory.

4012PRO-32KLDG

4GPM@3200PSI



Standard Accessories

- Gun/wand assembly with insulated grip and quick connects
- ♦ 50′ high pressure hose w/quick connects
- Stainless steel 10% chemical injector assembly w/ Stainless steel quick connects
- 4 color-coded QC spray nozzles
- ♦ 1 color-coded QC chemical nozzle

Available Options

- PKW003-C: Wheel Kit
- FTK001: Float Tank Kit w/ high pressure chemical metering valve
- ESK016: 16" Exhaust Stack Kit

KOHLER KD420ES Engine

Standard Features

- Rugged powder coated steel, low-profile frame w/ fork lift channels
- ♦ 48"L x 43"W x 48 "H frame dimensions offer versatile installation
- Super efficient schedule 160 coil
- Stainless steel coil wrap, burner hood, and control panel
- On board twin 12 gallon poly diesel tanks
- Reliable Kohler diesel Commercial/Industrial electric start engines
- Includes 12 volt battery and marine battery box
- Fully self-contained, no external power required
- Reliable Beckett burners
- Adjustable thermostat
- 3VX belt system offers balanced power transfer
- Engine and pump oil drains offer easy maintenance
- Safety pressure relief valve